| | Unit | Saxony | Germany |
|-------------------------------------|----------|--------|---------|
| Land use | | | |
| Agriculturally used area (AA) | 1,000 ha | 896 | 16,592 |
| Permanent grassland | 1,000 ha | 190 | 4,730 |
| Percentage of AA | % | 21 | 29 |
| Arable land | 1,000 ha | 701 | 11,658 |
| Percentage of AA | % | 78 | 70 |
| Fallow land | 1,000 ha | 30 | 367 |
| Less-favoured areas ³⁾ | 1,000 ha | 314 | 9,426 |
| Leased AA as percentage of total AA | 0/0 | 68 | 60 |
| | | | |
| Use of arable land | | | |
| Total cereals | | 379 | 6,069 |
| including: wheat | | 186 | 2,939 |
| barley | | 113 | 1,540 |
| oats | | 15 | 177 |
| rye | | 30 | 631 |
| grain maize, CCM | | 19 | 431 |
| Root crops | | 21 | 656 |
| including: potatoes | 1,000 ha | 6 | 258 |
| sugar beet | | 15 | 391 |
| Oil seed crops incl, non food | | 108 | 1,054 |
| including: rape and turnip rape | | 104 | 1,001 |
| sun flowers | | 2 | 38 |
| Pulses | | 13 | 245 |
| Forage plants | | 134 | 3,040 |
| including: green and silage maize | | 87 | 2,220 |
| | | | |
| Organic farming 4) | | | |
| Utilised agricultural area | 1,000 ha | 83 | 1,802 |
| Holdings | number | 913 | 36,307 |

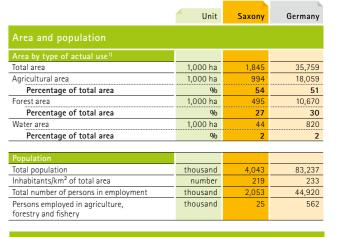
- 3) Saxony: 2018; Germany: 2005. An updated figure for Germany is expected on completion of the setting's layout in all federal states.
- 4) Saxony: 2020; Germany: Reports of the control authorities acc. to Reg. (EC) 834/2007 in connection with Reg. (EC) 889/2008 on the reference date 31.12.2021



Agriculture and food industry 2022

Facts and figures





| Legal form ²⁾ | | | |
|--|--------|-------|---------|
| All agricultural holdings | % | 100 | 100 |
| of which: corporate bodies | | 12 | 2 |
| including: e.G. | | 3 | 0.4 |
| GmbH | | 6 | 1 |
| of which: natural persons | | 88 | 98 |
| of which: partnerships | | 8 | 11 |
| sole proprietorships | | 80 | 87 |
| of which: run on full-time basis | | 27 | 38 |
| run on part-time basis | | 53 | 49 |
| | | | |
| Size structure of holdings 2) | | | |
| Total number of agricultural holdings | number | 5,701 | 262,776 |
| Holdings of less than 5 ha AA | | 201 | 21,487 |
| Holding of 5 to less than 10 ha AA | | 1,200 | 44,766 |
| Holdings of 10 to less than 20 ha AA | | 1,101 | 52,568 |
| Holdings of 20 to less than 50 ha AA | | 1,019 | 61,065 |
| Holdings of 50 to less than 100 ha AA | | 642 | 44,737 |
| Holdings of 100 to less than 200 ha AA | | 586 | 24,897 |
| | | | |

9,355

2,423

1.478

1) Reference date: 31.12.2021

Holdings of 200 to less than 500 ha AA

Holdings of 500 to less than 1,000 ha AA

Holdings of 1,000 ha AA and more

2) Saxony: reference date 31.12.2021, Germany: reference date 31.12.2020



Saxon State Ministry of Energy, Climate Protection, Agriculture and the Environment (SMEKUL) PO Box 10 05 10, 01075 Dresden Citizens' hotline: +49 351 564-20500 E-mail: info@smekul.sachsen.de www.smekul.sachsen.de This publication is co-financed by funds raised

by taxation on the basis of the budget approved by the members of the Saxon parliament. **Editorial work:**

SMEKUL; Saxon State Office for Environment, Agriculture and Geology (LfULG)

Layout: genese Werbeagentur GmbH

Katrin Müller von Berneck

Editorial deadline:

31.08.2022

Order:

This brochure can be ordered free of charge from: Zentraler Broschürenversand der Sächsischen Staatsregierung Hammerweg 30, 01127 Dresden Phone: +49 351 2103671 Fax: +49 351 2103681 E-mail: publikationen@sachsen.de www.publikationen.sachsen.de

Distribution:

This information is published by the State Government of Saxony in accordance with its statutory duty of informing the public. It may not be used by political parties or their candidates or volunteers for election advertising purposes within the period of six months before an election. This applies to all elections.

www.landwirtschaft.sachsen.de







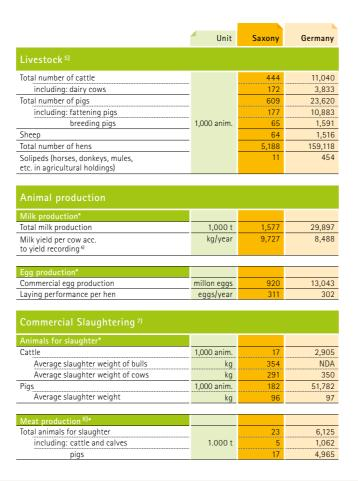


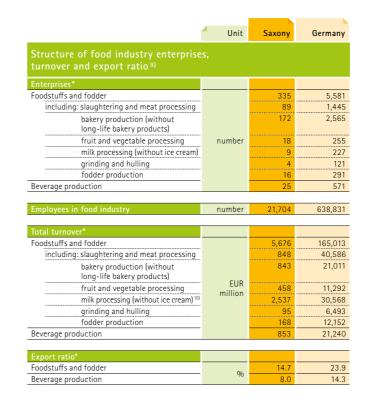
| | Unit | Saxony | Germany |
|---|-------------------|-----------|---------|
| Yields and crop volumes | | | |
| Arable farming | | | |
| Total cereals | dt/ha | 71 | 70 |
| (incl. grain maize, CCM) | 1,000 t | 2,673 | 42,359 |
| including: wheat | dt/ha | 75 | 73 |
| , | 1,000 t | 1 386 | 21,459 |
| barley | dt/ha | 71 | 68 |
| • | 1,000 t | 798 | 10,411 |
| oats | dt/ha | 45 | 43 |
| | 1.000 t | 65 | 766 |
| rye | dt/ha | 53 | 53 |
| , - | 1,000 t | 157 | 3,326 |
| grain maize, | dt/ha | 96 | 104 |
| CCM | 1,000 t | 179 | 4,462 |
| Rape and turnip rape | dt/ha | 33 | 35 |
| (including non food) | 1,000 t | 343 | 3,505 |
| Potatoes | dt/ha | 418 | 438 |
| · otatoes | 1,000 t | 244 | 11,312 |
| Sugar beet | dt/ha | 824 | 818 |
| Jugu. Jeec | 1,000 t | 1,267 | 31,945 |
| Silage maize | dt/ha | 443 | 472 |
| Shage malze | 1.000 t | 3.861 | 104,839 |
| | 1,000 1 | 0,001 | 101,000 |
| Vegetable growing (grown for sale) | | | |
| Outdoor acreage | 1,000 ha | 4 | 131 |
| Outdoor crop volume | 1,000 t | 56 | 4,057 |
| Acreage under high accessible protective covers | 1,000 ha | 0.03 | 1 |
| Crop volume under high accessible protective covers | 1,000 t | 5 | 198 |
| | | | |
| Fruit growing (cash crops) | | | |
| Fruit-growing area | 1,000 ha | 4 | 67 |
| Fruit crop volume | 1,000 t | 77 | 1,260 |
| Viticulture | | | |
| Area under vines | 1.000 ha | 0.5 | 101 |
| Wine must yield | 1,000 na hl/ha | 0.5 45 | 85 |
| | 1,000 hl | 23 | |
| Wine must crop | 1,000 NI | 23 | 8,521 |
| Carp farming | | | |
| Fish pond area | 1,000 ha | 8 | 24 |
| Holdings | number | 130 | 1,487 |
| Food carp production | t | 1,696 | 4,610 |
| | · | .,003 | .,010 |

Sources:

- I Statistical Office of the Federal Republic of Germany
- National Accounting Working Group of the German Federal States
- I Federal Ministry of Food and Agriculture
- I Federal Office for Agriculture and Food
- I Statistical Office of the Free State of Saxony
- I Saxon State Office for Environment, Agriculture and Geology (LfULG)
- I Saxon State Control Association e.V.

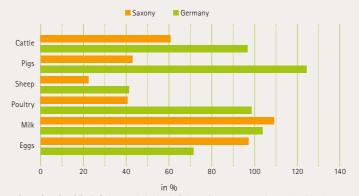
Unless otherwise marked, the data shown are from the year 2021. Figures marked by * are provisional data. The abbreviation "NDA" stands for "no data available".



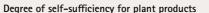


Degree of self-sufficiency for animal products

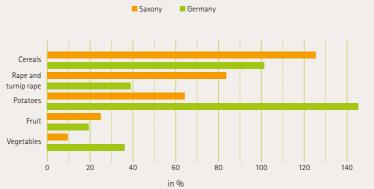
The values in the diagram show the 5-year average of the degrees of self-sufficiency from 2017 to 2021. For milk: values from 2016 to 2020.



Source: Saxon State Office for Environment, Agriculture and Geology, reference year: 2021, values partly provisional Presentation: LfULG, Last revised: 06/2022



The values in the diagram show the 5-year average of the degree of self-sufficiency from 2016/17 to 2020/21.



Source: Saxon State Office for Environment, Agriculture and Geology
Presentation: If III G. Last revised: 06/2022

| | Unit | Saxony | Germany |
|--|---------|--------|---------|
| Exports by food industry based on foreign trade statistics 11) | | | |
| Total exports* | | | |
| Total food industry | | 1,690 | 77,652 |
| including: milk and dairy products (without cheese and butter) | | 405 | 5,742 |
| cheese | | 200 | 4,579 |
| meat and meat products | | 28 | 8,391 |
| baked products incl. cereal- based preparations | FUR | 123 | 6,704 |
| nuts and dried fruit | | 14 | 1,488 |
| vegetable preparations and tinned products | | 21 | 816 |
| cocoa and cocoa products | million | 39 | 5,626 |
| vegetable oils and fats | | 93 | 2,993 |
| beer | | 48 | 1,179 |
| spirits | | 126 | 1,453 |
| tobacco and tobacco products | | 116 | 2,528 |
| sugar beet and sugar products | | 86 | 2,704 |
| potatoes and potato products | | 13 | 1,151 |
| wheat | | 2 | 1,680 |
| barley | | 2 | 629 |
| maize | | 3 | 237 |
| Production and processing volumes | | | |
| Milk processing 12)* | | | |
| | | | |



- 5) Cattle, pigs, sheep: reference date 03.11.2020; Hens and solipeds: reference date 01.03.2020
- 6) Source: Federal Office for Agriculture and Food
- 7) Animals of domestic and foreign origin
- 8) Slaughter weight acc. to the 1st Implementation Regulation for the Act on Meat with a 2% deduction for cooling losses including sheep, goat and horse meat, entrails plus estimate of home-slaughtered sheep meat
- 9) Enterprises with 20 and more employees
- 10) For Saxony: enterprises with 50 and more employees
- 11) Including unprocessed agricultural products
- 12) Consumer milk = incl. milk in packages over 2 kg
- 13) Sourmilk, kefir, yoghurt and mixed milk products
- 14) Business year 2020/2021